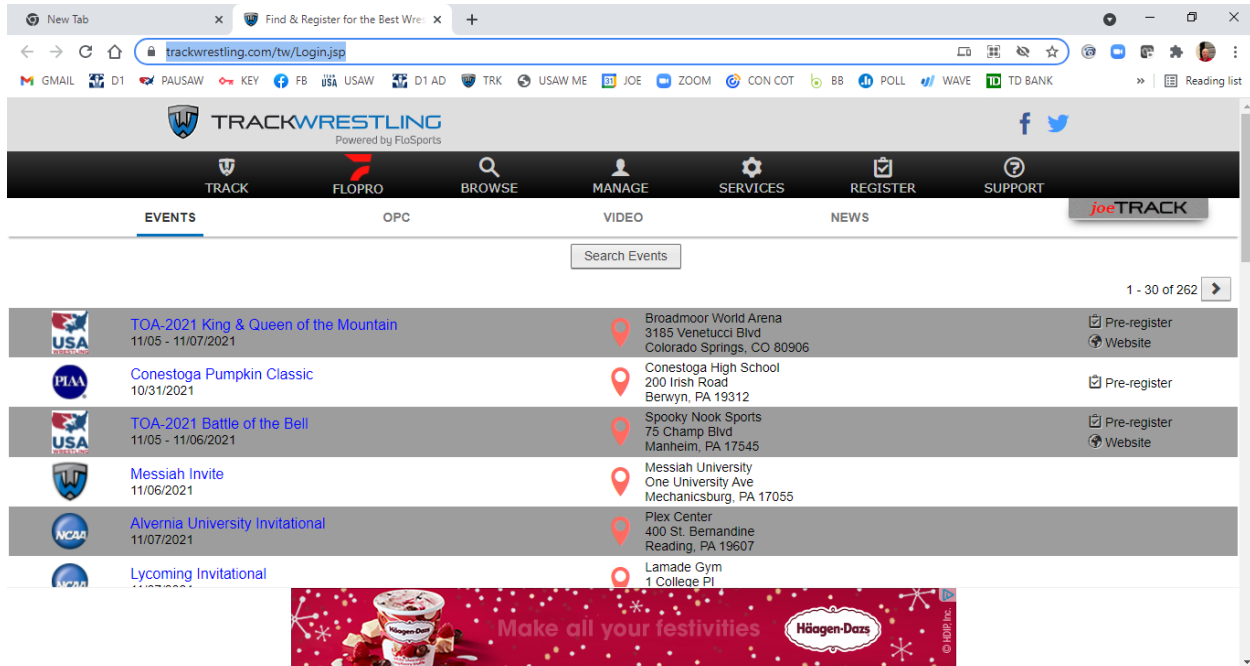
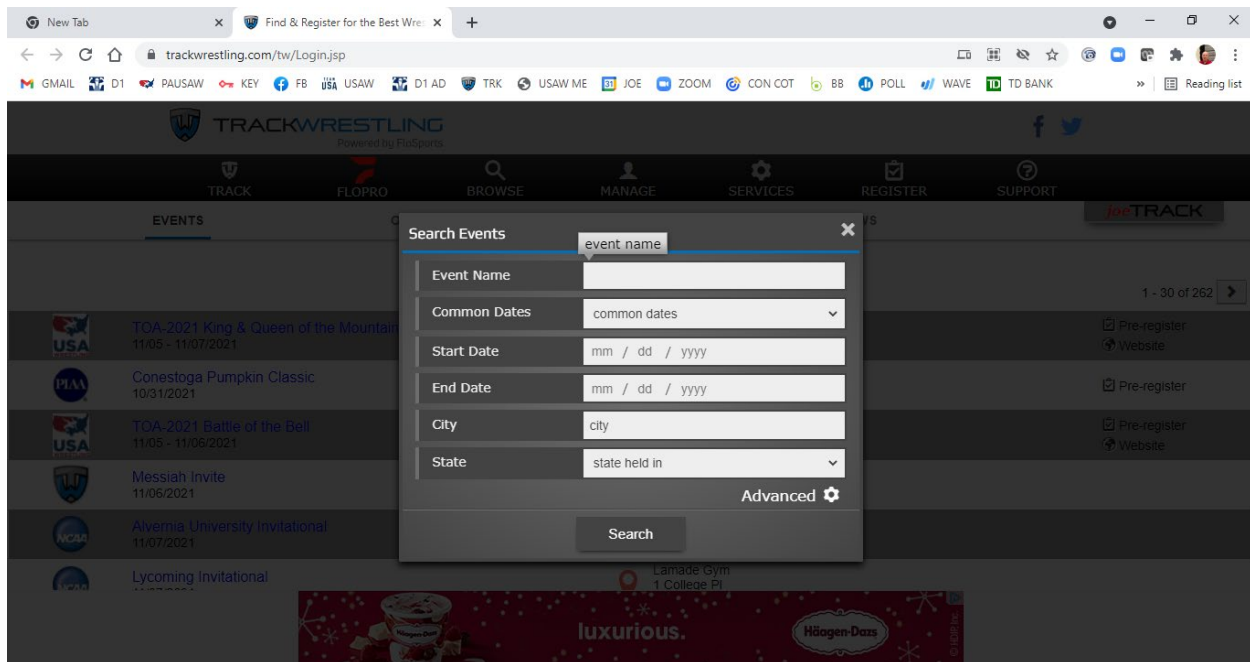


INSTRUCTIONAL FOR REGISTERING FOR 2022 GIRLS REGIONALS and STATES

Go into Track and do a search by City Name and State
Link: <https://www.trackwrestling.com/tw/Login.jsp>
On Track Home Screen, click on Search Event



When you get to next screen add the City Name and State and click on Search



This will bring you to a screen showing a list of events in that city/state.
Look for "2022 MyHouse/PAUSAW" Regional or States

The screenshot shows the TrackWrestling website with the 'EVENTS' tab selected. A search bar is present above the event list. The event list includes:

- 2022 MyHouse/PAUSAW Western Regional Girls** (02/13/2022) at Indiana High School, 450 N 5th St, Indiana, PA 15701. Pre-register link.
- CANCELLED - Keystone Folkstyle Nationals** (04/06 - 04/07/2019) at Kovalchick Convention and Athletic Complex, 711 Pratt Dr, Indiana, PA 15705. Pre-register and Event Flyer links.
- Flonational** (04/04 - 04/06/2014) at Kovalchick Convention and Athletic Complex, 711 Pratt Drive, Indiana, PA 15705. Pre-register and Website links.
- Flonational** (04/05 - 04/07/2013) at Kovalchick Athletic and Convention Complex, 711 Pratt Drive, Indiana, PA 15705. Event Flyer and Website links.

A video key 'OT-87391009' is visible below the second event.

When you find your event, click on the pre-register link on the right side of the screen – this will open the screen for you to register for the event. On this screen click on **NEW REGISTRATION**

The screenshot shows the registration page for the 2022 MyHouse/PAUSAW Western Regional Girls tournament. The page includes the following sections:

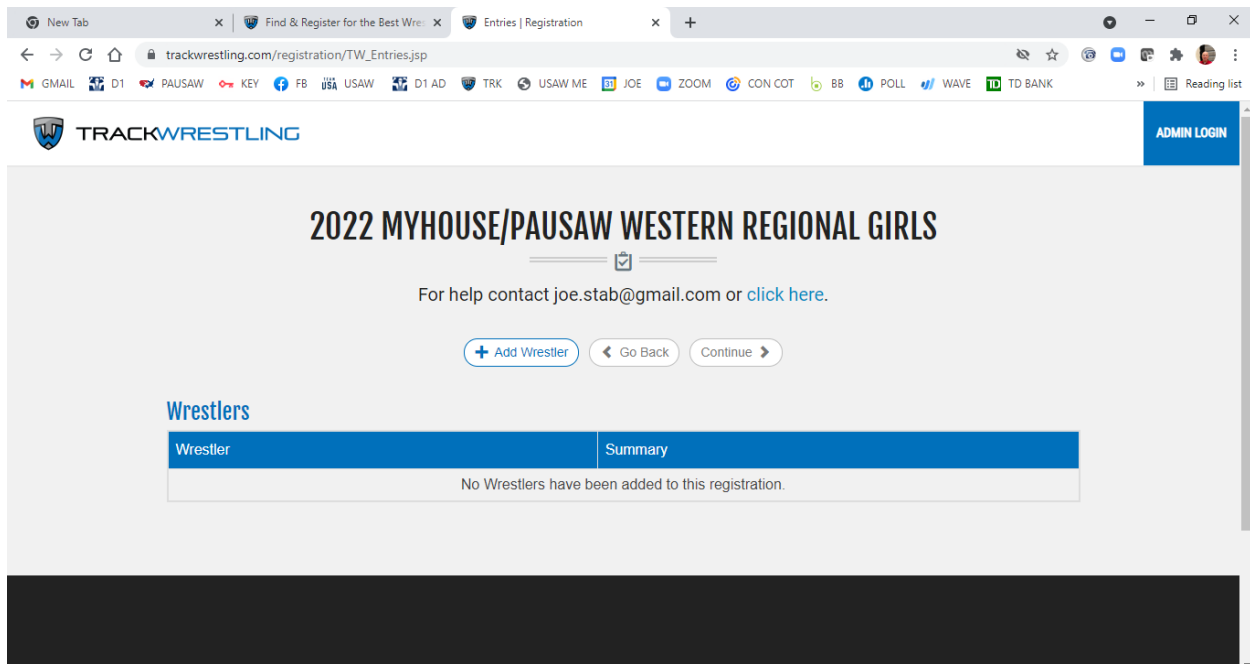
- Tournament Details:**

Tournament	Deadline	Matrix	Wrestler List
2022 MyHouse/PAUSAW Western Regional Girls	02/11/2022 @ 01:00 p.m. C.S.T.	Not Available	Released 02/11/2022 @ 03:00 p.m. C.
- Existing Registrations:**

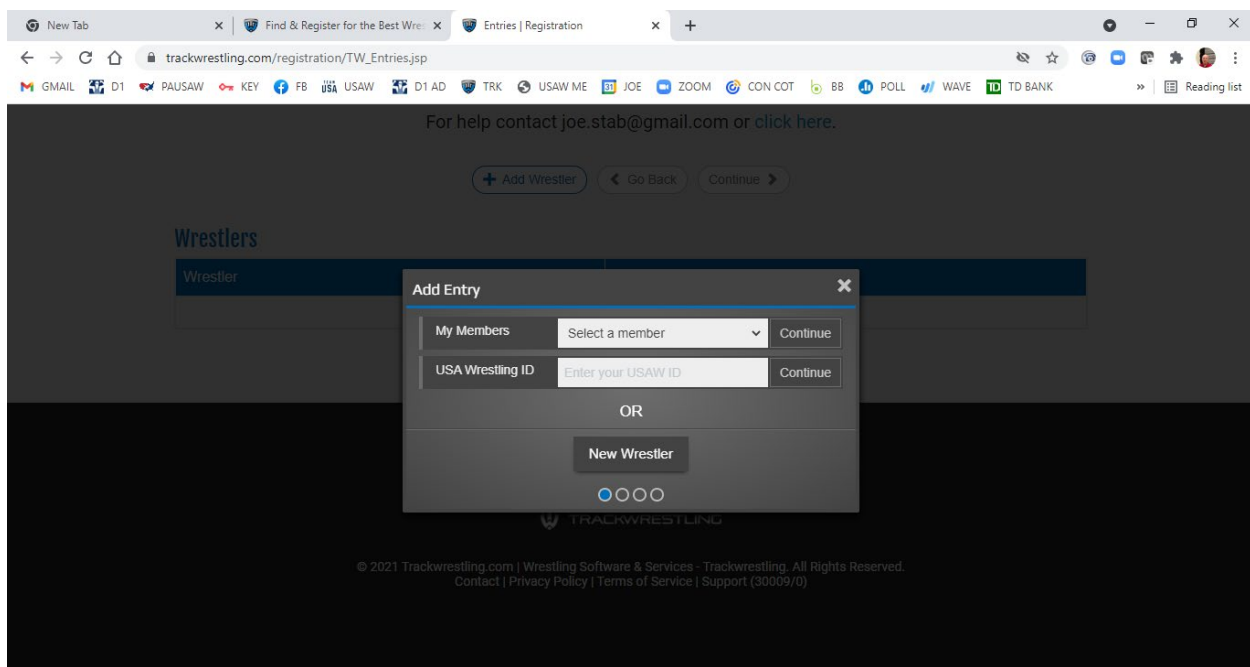
[SIGN OUT](#)

Invoice #	Submitted	Payment Received
375706135	11/1/2021 12:19 PM	
378404135 Resume		
- NEW REGISTRATION** button at the bottom.

On the next screen click **+ADD WRESTLER**



On the next screen click **NEW WRESTLER**



On the screen below you need to add the following information:
First Name, Last Name, Birthdate, **leave Team as whatever team is listed don't change**, Home Town, PA and Email.
When done click on **NEXT**

New Tab x Find & Register for the Best Wrestler x Entries | Registration x +

trackwrestling.com/registration/TW_Entries.jsp

For help contact joe.stab@gmail.com or [click here](#).

+ Add Wrestler < Go Back Continue >

Wrestlers

Wrestler

Add Entry x

Name Mary Smih

Birthdate 01 / 01 / 2001

Team Team Pennsylvania New

Hometown Maple Glen

State Pennsylvania

Email joe.stab@gmail.com

Previous Next

© 2021 Trackwrestling.com | Privacy Policy | Terms of Service | Support (30009/0)

On the screen below, leave USAW ID BLANK if you don't have one. Select your Grade from the drop down menu, enter the name of your High School, and enter your Home Address. When done click on **NEXT**.

New Tab x Find & Register for the Best Wrestler x Entries | Registration x +

trackwrestling.com/registration/TW_Entries.jsp

For help contact joe.stab@gmail.com or [click here](#).

+ Add Wrestler < Go Back Continue >

Wrestlers

Wrestler

Add Entry x

Leave USAW ID blank to buy onsite

USAW ID Enter your USAW ID

Grade

Enter you school name

High School

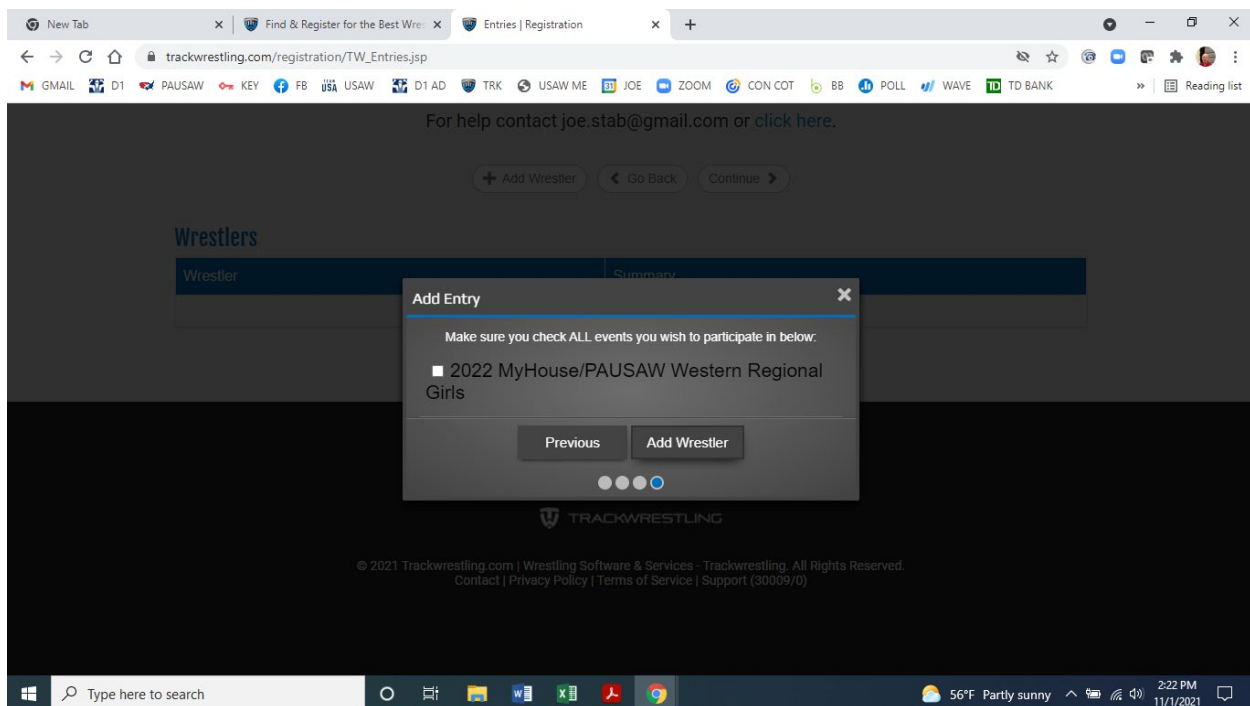
Enter you home address

Home Address

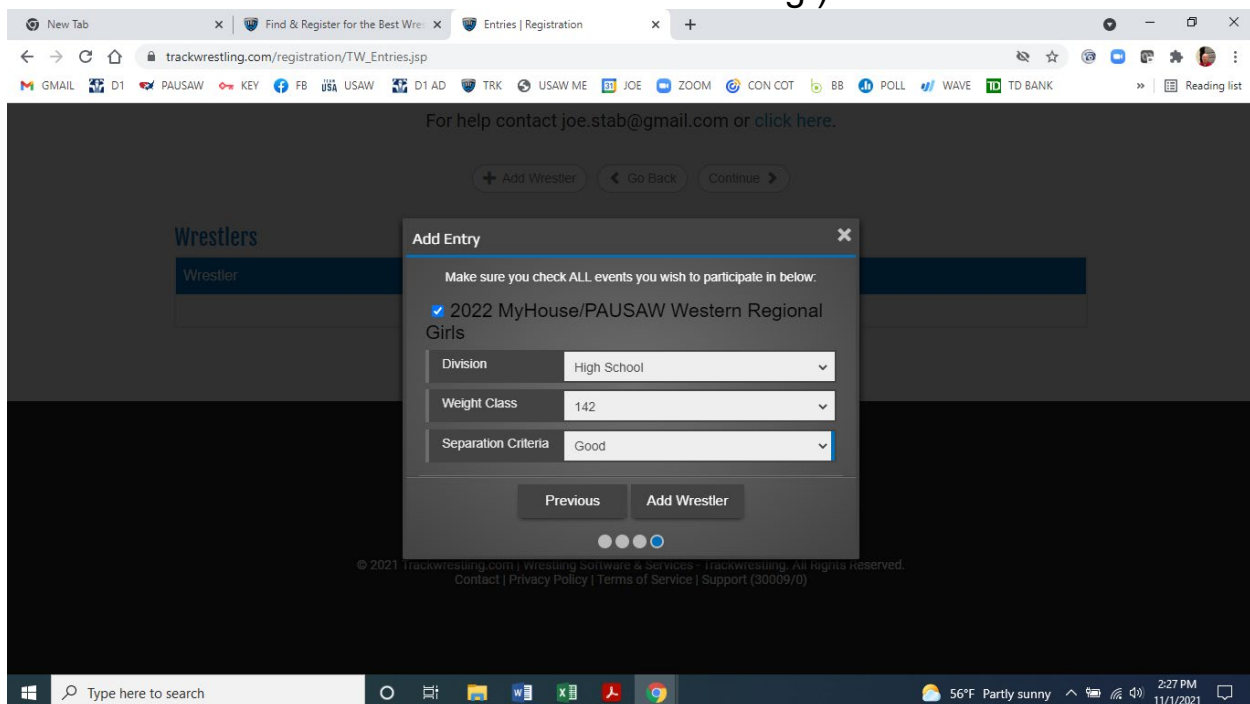
Previous Next

© 2021 Trackwrestling.com | Privacy Policy | Terms of Service | Support (30009/0)

On the screen below you need to check the box next to the event name and another screen will pop up (see screen that follows).

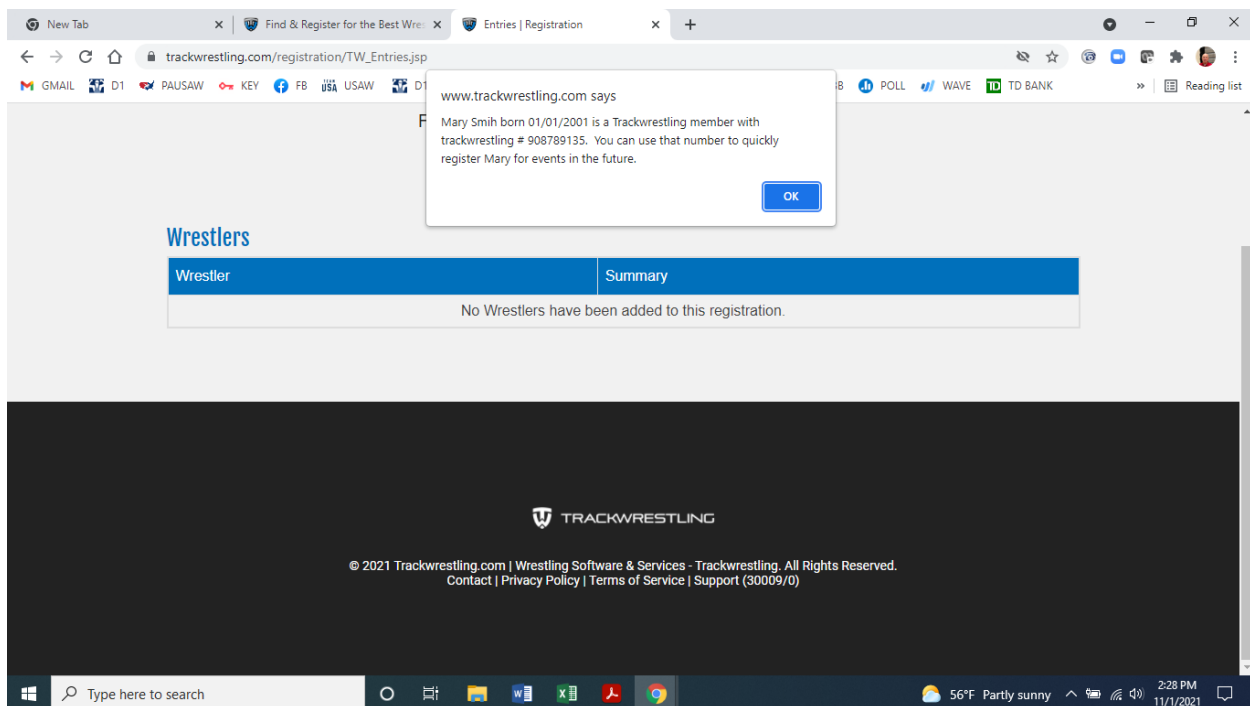


On this screen you add your weight from the drop down and also select a separation criterion. (The separation criteria drop down is an automatic feature of Track and will not be used for seeding.)

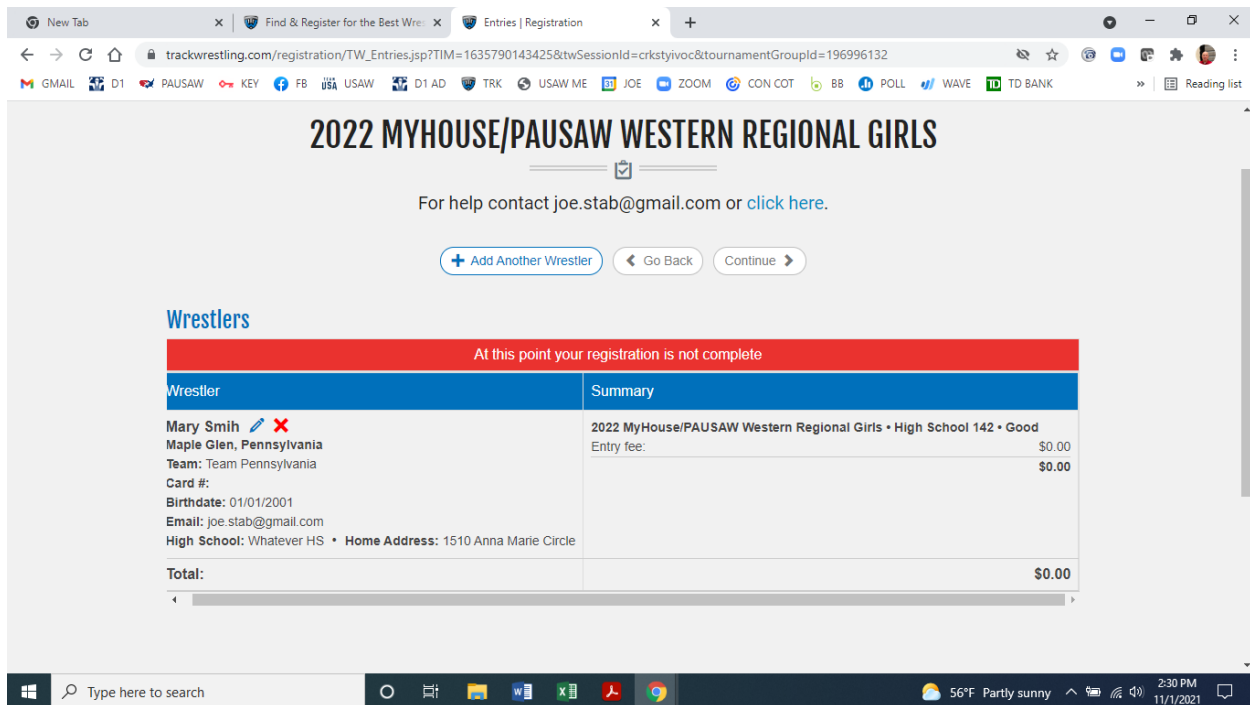


When filled in click on **ADD WRESTLER**

The below screen will verify that you have completed the data so click **OK**.



The screen will then show your data but you are not done registering for the event – click on CONTINUE to complete the registration.



After you click on Continue it will take you to an invoice screen that you should fill out. Even though there is no cost you will need to fill out all the data and make the free payment. After the invoice is submitted you will be listed in the registration.